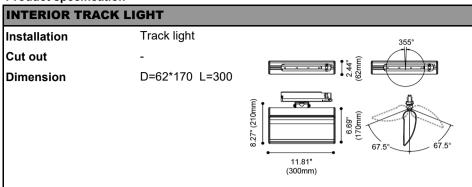
ARISE

DIPPER



Product specification



Technical description		
Article number	1619.101A	
LED Consumption	35W	
Current	850mA	
Lumen *1	2600+ lm	
Øsystem ^{*3}	-	
Voltage	220-240V AC	
Reflector	Wallwash	
сст	3000K	
CRI	90+	
Driver	Built in, I/P: 220-240V 50/60HZ	
	O/P: 35w Max	

Technical character		
Insulation	CLASS I	
Protection	IP 20	
Tilt	135°	
Rotate	355°	
Operating temperature	-20~40°C	
Average Failure Time	L70(6k) >36000 (h)	

Materials		
Luminaire	extruded aluminum	
Reflector	aluminum	
Heat sink	extruded aluminum	
Gear box	plastic	
Color available	white / black	

Package

 inner box
 mm 1 kg

 outer box
 mm 0 kg / 0 in 1

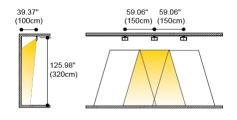
Accessories

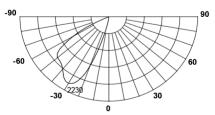
None

Remarks



Light distribution





^{*1.} LUMEN : for LED chip test result based on Tc=85°C.

This is the ideal (Maximum) lumen. This lumen information is from the LED supplier

*3. LUMEN(Øsystem) (Total FLUX): this lumen is from luminaire with heat sink, reflector and fixture, this is the real lumen with the loss because of different design of reflectors and fixtures.